





Generator Set Data Sheet

MPG30KVA

PK@50Hz30KVA/24KW





Main Features





PERKINS 1103A-33G



400/230V, 380/220V



3 phase 50 Hz







8.3 LITRE



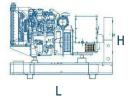
10.2 LTRE

Standby Power: 33 KVA - 26.4 KW

Open Skid

Length (L) 180 cm Height (H) 130 cm Width (W) 70 cm 750 kg Weight **Daily Tank** 110L





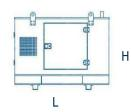
Prime Power: 30KVA - 24 KW

Sound Proof

223 cm Length (L) Height (H) 132 cm Width (W) 108 cm Weight 1013 kg **Daily Tank** 120 L

Acoustic pressure level @3m





75 dBA

ENGINE: PERKINS 1103A-33G

Engine power output 28 kWm-37hp **Cooling System** Water Cooled Displacement / Capacity 3.3 Liter No. of cylinders

Vertical In line **Cylinder Arrangement Induction System** Naturally Aspirated 105 x 127 mm **Bore and Stroke** Cycle 4 stroke

Combustion System Direct Injection Compression Ratio 19.25:1 nominal

Rotation Anti-clockwise, (viewed on flywheel)

Frequency and Engine Speed 50Hz & 1500rpm Starting voltage 12V

Governor Mechanical Oil capacity 8.3 Liter **Coolant capacity** 10.2 Liter 12 V D.C. starter and charge alternator

Replaceable fuel filter, oil filter and dry element air filter

Cooling radiator and fan

Starter battery (maintenance free)

Fuel consumption at 100% load 7.2 L/hr. Fuel consumption at 75% load 5.61 L/hr. Fuel consumption at 50% load 4.06 L/hr.



MPG 30KVA

PK@50Hz 30kVA/24 kW

Powered by Serkins Perkins



<u> TERNATOR: LEROY SOMER</u>

Rating	30KVA	Model	TAL042C
No. of bearing	1	Insulation class	Н
		Wires	6
Total Harmonic Content	At no load<2% -no load<5%	Excitation System	SHUNT
Ingress Protection	IP23	AVR Model	R120
Winding Pitch	2/3(Wdg 3)		
Over-speed	2250 mn ⁻¹	Voltage Regulation	±1%
Circuit Breaker Capacity	MCB 50Amps		

STANDARD CANOPY

Sound Level 75 dBA @ 3 meters in free space

Rigid canopy base manufactured by black steel metal sheets welded on canopy body with internal Re-Design

> enforcement and bolted on the body. 3 service doors with stainless steel door locks.

Stainless steel heavy duty door hinges.


Black steel canopy body - 2mm and 3mm treated with greasing phosphate and anticorrosion treatment with

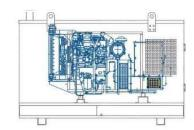
electro static power coating.

Connection Flexible

Sound isolation Rockwool with perforated sheets

Muffler Muffler with rain cap





CONTROL (MONITORING) SYSTEM: DEEP SEA

Control panel model

The DSE6010 is an Auto Start Control Module for single gen-set applications. It includes a backlit LCD display which clearly shows the status of the engine all the times. This module can either be programmed using the front panel or by using the DSE configuration suite PC software.

Metering and Alarm indications

- Generator frequency
- Under-speed, Over-speed
- Generators volts (L-L, L-N)
- Generator current
- Engine Oil pressure
- Fail to start/stop
- Emergency stop
- Failed to reach loading voltage / frequency

- Engine coolant temperature
- Fuel level (warning or shutdown) Optional
- Hours run counter
- Battery volts
- Charge fail
- Low DC voltage
- CAN diagnostics and CAN fail/error

Gen-sets can be equipped with different control panels depending on usage, such as: DSE6020, DSE7310, DSE7320 or DSE8610 (Synchronization Panel)



MPG 30KVA

PK@50Hz 30kVA/24 kW

Powered by Perkins SOMER



OPTIONAL EQUIPMENTS

ATS (Automatic Transfer Switch) Alternator Anti-condensation Heater

Water Jacket Heater Load Bank

Electrical Fuel Level Sensor Battery Charger Fuel Level Protection Fuel Water Separator

Electrical Fuel Transfer Pump Spare Parts Battery Heater Oil Heater

STANDARD SPECIFICATIONS

Warranty	All generating sets are covered under warranty policy for a period of 12 months in line with the manufacturers' warranty policy				
Quality Standards	The equipment meets the following standards: BS4999, BS5514, IEC 60034, VDE0530, NEMA MG 1.22 and ISO 8528				
Engine Filtration System	Air filter, Fuel filter, Oil filter. All filters have				
Lityine Fild adolf System	replaceable elements				
Fuel System Cooling Radiator	On generating sets up to 650KVA, the base frame design is incorporated with an integral fuel tank with a capacity of approx 8 hours running at average load. The tank is supplied with fill cap breather, fuel feed and return pipes to the engine and drain plug Radiator and cooling fan, complete with safety guards, designed to cool the engines at high ambient temperatures	heavy duty fabricated steel base fran Coupling: The engine and alternator are directly of an SAE flange. The engine flywheel to the alternator rotor Anti-Vibration Mounting Pads: Anti-vibration pads are affixed betwe	The complete generating set is mounted as a whole in a heavy duty fabricated steel base frame. Coupling: The engine and alternator are directly coupled by means of an SAE flange. The engine flywheel is flexibly coupled to the alternator rotor Anti-Vibration Mounting Pads: Anti-vibration pads are affixed between the engine/		
Exhaust System	Heavy duty industrial exhaust silencer Silencer noise reduction level: 22 (dB) Maximum allowable back pressure: 10 (kPa)		alternator feet and the base frame thus ensuring complete vibration isolation of the rotating assembly Safety Guards : The fan & fan drive along with the battery charging alternator are safety guard protected for personnel protection		
Documentation	Operation & Maintenance manual, circuit wiring diagrams and commissioning / fault finding instruction leaflets are accompanied with the generator	Factory Tests: Equipment Finishing:	The generating set is load tested before dispatch. All protective devices control functions and site load conditions are simulated. The generator and its systems are checked before dispatch All mild steel components are fully degreased and painted with powder coated paint to ensure maximum scuff resistance and durability		
Assembled in facilities certified to ISO 9001					